

# NPC CONFIRMATION OF PAYEE SCHEME API EXAMPLES

NPC052-01 / 2023 Version 1.2 / Date issued: 25 June 2024 / Date effective: 25 June 2024

**Public** 





# **Abstract**

This document sets out examples for implementing API for the Confirmation of Payee Requests and Responses.

# **TABLE OF CONTENTS**

0	Do	cume	nt Information	4
	0.1	Refe	erences	4
	0.2	Vers	ion History	4
	0.3	Pur	oose of the document	4
1	Int	troduc	tion	5
	1.1	Cha	racter Set	5
	1.2	Gen	eral Message Element Specifications	5
	1.2	2.1	Actors related to the Message Element Specifications	5
	1.2	2.2	The reference of the Request	ε
	1.2	2.3	Name verification and matching	ε
	1.3	Cov	erage of the API-examples	ε
	1.4	API	Structure	ε
	1.5	API	Access Methods	7
	1.5	5.1	API Access for single Confirmation of Account Request	7
	1.5	5.2	API Access for bulk Confirmation of Account Request	7
	1.5	5.3	API Access for single Confirmation of Payee	7
	1.5	5.4	API Access for bulk Confirmation of Payee	7
	1.6	Data	a fields in the examples	7
2	Ma	andato	ry PSP-to-PSP Messages	8
	2.1	Con	firmation of Account Request (CAR)	8
	2.1	1.1	Data fields in the message	8
	2.1	1.2	Confirmation of Account Request	8
	2.2	Con	firmation of Account Response (CAR)	g
	2.2	2.1	Data fields in the message	10
	2.2	2.2	Confirmation of Account Response when response is TRUE	10
	2.2	2.3	Confirmation of Account Response when response is FALSE	11
	2.2	2.4	Confirmation of Account Response when request is formatted incorrectly	13
	2.3	Con	firmation of Payee Request (CPR)	14
	2.3	3.1	Data fields in the message	15
	2.3	3.2	Confirmation of Payee Request – Using Name	15
	2.3	3.3	Confirmation of Payee Request – Using Identification	16
	2.4	Con	firmation of Payee Response (CPR)	18
	2.4	4.1	Data fields in the message	18
	2.4	4.2	Confirmation of Payee Response when result is a "match"	18
	2/	1 2	Confirmation of Pavee Response when result is a "close-match"	20

# **NPC CONFIRMATION OF PAYEE API EXAMPLES**



Reference: NPC052-01 2023 Version 1.2

2.4.4	Confirmation of Payee Response when result is a "no match"	21
2.5 Mes	ssage Element Specifications	23
2.5.1	Reason codes AT-95	23
252	Reason codes AT-96	23

# **0** Document Information

## 0.1 References

This section lists relevant documents of interest.

	Document Number	Title	Issued by:
[1]	NPC051-01	NPC Confirmation of Payee Implementation Guidelines 2023	NPC
[2]	NPC050-01	2023 NPC Confirmation of Payee Rulebook	NPC
[3]	ISO 20022	<ul> <li>ISO 20022 XML Identification Verification messages:</li> <li>Identification Verification Request</li> <li>Identification Verification Report</li> </ul>	ISO
[4]	ISO 13616	Financial services – International bank account number (IBAN) – Part 1: Structure of the IBAN	ISO
[5]	ISO 9362	Business Identifier Codes (BIC)	ISO
[6]	RFC 7159	The JavaScript Object Notation (JSON) Data Interchange Format	IETF

## 0.2 Version History

Version	Date	Edited by	Comments
1.0	2023-02-23	NPC Secretariat	Final version agreed by CoP WG and decided by
			NPC Scheme Management Committee (SMC),
			February 23, 2023, to publish version 1.0.
1.1	2023-11-27	NPC Secretariat	Changes agreed by CoP WG and decided by NPC
			Scheme Management Committee (SMC)
			November 23, 2023, due to approved ISO codes.
			Name of 3 new ISO codes, PI01, PN01 and PN02
			have been changed from "Payer/Payee" to
			"AccountOwner" after listing the codes as ISO
			codes.
1.2 2024-06-10 NPC		NPC Secretariat	Changes agreed by CoP WG and decided by NPC
			Scheme Management Committee (SMC) June 10,
			2024, due to approved ISO codes (this change should
			have been a part of the 1.1 update). In section 2.5.1
			ISO Code RC06 and RC07 replaced by RC03 and RC04.

# 0.3 Purpose of the document

This document is an appendix to the NPC Confirmation of Payee Scheme Implementation Guidelines [1]. The API examples provided in this document refers to the use-cases described in the NPC Confirmation of Payee Scheme Rulebook and provides generic guidelines. Note that these examples not by any means are to be considered as a complete guide to implement the Confirmation of Payee (CoP) APIs but provides examples that may contribute to harmonisation of the interfaces implemented across different service providers.

The API examples are provided as support to the NPC Confirmation of Payee Scheme. The NPC Confirmation of Payee Scheme ("Scheme") is a set of rules, practices and standards to achieve interoperability for the provision and operation of confirming Payee Payment Accounts between Participants of the Scheme prior to making a payment. A Participant is any PSP as defined in Payment Services Directive that is eligible to participate in the Scheme in accordance with Rulebook section 4.4.

## 1 Introduction

In this document, we provide examples of API messages for the most common use-cases as outlined in the NPC Confirmation of Payee Rulebook, using the message elements found in the Implementation Guidelines document. The idea behind providing these examples is to create a common ground for implementations and hopefully avoid unnecessary fragmentation across different implementations.

The NPC will be happy to receive feedback from the community with proposals for improvement and other general or specific comments to the API examples. Please send these comments to the NPC using the following e-mail address: <a href="mailto:info@npcouncil.org">info@npcouncil.org</a>.

#### 1.1 Character Set

The character set issue centres on the use of the full set characters in the message elements. Two considerations are:

- PSPs must be allowed to use the character set currently in use at national level;
- PSPs cannot be required to support the full character set.

#### Therefore:

- The ISO 20022 Identification Verification Request and Identification Verification Report XML messages allow for the full range of global language requirements (UTF-8).
- PSPs must be able to support the Latin character set commonly used in international communication and in addition to this, the Scandinavian characters and the @-sign, as follows:

a b c d e f g h i j k l m n o p q r s t u v w x y z å ä ö æ Ø A B C D E F G H I J K L M N O P Q R S T U V W X Y Z Å Ä Ö Æ Ø 0 1 2 3 4 5 6 7 8 9 / -?:().,'+@ Space

- References, identifications and identifiers must respect the following [8]:
  - o Content is restricted to the Latin character set.
  - Content must not start or end with a '/'
  - Content must not contain '//'s

However, there may be bilateral or multilateral agreements to support one or more sets of characters beyond the Latin character set including the Scandinavian characters and the @-sign referred to above.

# 1.2 General Message Element Specifications

## 1.2.1 Actors related to the Message Element Specifications

Term	ISO term	Definition
Payer	Creator/Party/name Creator/Agent/BIC (PSP as Payer)	The Payer of the Payer PSP that initiates the Request. Could also be the PSP that initiates the Request. Party that created the identification assignment.
Payer PSP	Assigner/Agent/Financial Institution  • BICFI	Scheme participant that receives the Request from the Payer and sends it further on to the Payee PSP according to the information given and the Scheme rules.
Payee	Verification/Party  ■ Name/ID  Verification/Account  ■ IBAN	The Payee that has a Payment Account at the Payee PSP; holds the Payment Account that is to be verified. It could also be the Payee PSP that holds the Payment Account to verified.
Payee PSP	Verification/Agent/Financial Institution	Scheme participant that receives the Request from the Payer PSP and verifies the account according to the Request



Term	ISO term	Definition
	BICFI	
First PSP in the chain	First Agent  • BICFI	Identifies the first agent in the identification chain, following the payment initiating party.
Assigner	Agent  • BICFI	Payer PSP; party that assigns the identification assignment to another party. This is also the sender of the request message.
Assignee	Agent  • BICFI	Payee PSP; party that the identification assignment is assigned to. This is also the receiver of the request message.
Payer's or Payee's PSP	Agent  • BICFI	ISO term for Financial Institution defined by BICFI (same as a PSP)
Creator Creator		The Payer (private individuals/corporate/PSP). Party that created the identification assignment. Could also be a PSP.
		Creator is not an NPC Core Service in this version.

# 1.2.2 The reference of the Request

To distinguish which Request type that should be processed a unique reference for each Request defined by the Payer or the Payer's PSP will be used. To enable this the unique reference must start with three specific characters that distinguish both types of requests followed by a unique reference.

The starting characters are:

CAR	Request type Confirmation of Account Request	
CPR	Request type Confirmation of Payee Request	

# 1.2.3 Name verification and matching

Information about name verification and matching can be found in the NPC CoP Implementation Guidelines under section 1.5.5, Name verification and matching.

## 1.3 Coverage of the API-examples

The API-examples are not comprehensive, meaning that they only provide examples of simple request/response in pairs for the most common scenarios. This means that more complex use-cases need to be based on the implementation guidelines. The API examples covers single request APIs (not bulk requests) for both CAR and CPR in addition to response examples for each.

The API-examples in the following sections are provided with the same section numbers as in the IG-document.

## 1.4 API Structure

The interface is resource oriented. Resources can be addressed under the API endpoints

https://{environment}.{provider}/{version}/{service}/{service-type}

using additional content parameters {parameters}

#### where

- {environment} is the environment for the addressed API, this will typically at least have two separate environment for test and production.
- {provider} is the host and path of the API, which is not further mentioned.



- {version} is denoting the version number of the interface
- {service} has the values CAR-request and CPR-request
- {service-type} has the values single or bulk
- {parameters} are content attributes encoded in JSON

The structure of the request/response is described according to the following categories

- Header: Attributes encoded in the HTTP header of request or response
- Request: Attributes within the content parameter set of the request
- Response: Attributes within the content parameter set of the response, encoded in JSON

#### 1.5 API Access Methods

The following tables give an overview on the HTTP access methods supported by the new API endpoint and by resources created through this API.

# 1.5.1 API Access for single Confirmation of Account Request

Endpoints/Resources	Method	Condition	Description
<pre>https://{provider}/{ver- sion}/car-request/single</pre>	POST	Mandatory	Send a single CAR request

# 1.5.2 API Access for bulk Confirmation of Account Request

Endpoints/Resources	Method	Condition	Description
https://{provider}/{ver-sion}/car-request/bulk	POST	Mandatory	Send a bulk of CAR requests

# 1.5.3 API Access for single Confirmation of Payee

Endpoints/Resources	Method	Condition	Description
https://{provider}/{ver- sion}/cpr-request/single	POST	Mandatory	Send a single CPR request

# 1.5.4 API Access for bulk Confirmation of Payee

Endpoints/Resources	Method	Condition	Description
https://{provider}/{ver- sion}/car-request/bulk	POST	Mandatory	Send a bulk of CPR requests

## 1.6 Data fields in the examples

Each API example has an accompanying table describing data elements contained within the message body. All elements are based on the elements contained within the NPC Confirmation of Payee Implementation Guidelines. The table correlates the JSON data elements in the API examples to their counterpart ISO name and identifies the data properties of the field. Duplicates of a field with the same name and function is not duplicated and are listed in the order that they occur in the examples.



# 2 Mandatory PSP-to-PSP Messages

# 2.1 Confirmation of Account Request (CAR)

The Request type CAR is to be used when the purpose only is to check correctness and reachability of a Payment Account.

The following parameters regarding the Payment Account are to be provided by Payer PSP based on information from the Payer:

- Payee PSP BIC
- Account to be confirmed IBAN

The Request type CAR can be sent as a Single Request in real-time or as a Bulk Request. The examples provided are for a Single Request only.

The IdentificationVerificationRequest message is sent by an assigner (Payer PSP) to an assignee (Payee PSP). It is used to request the verification account identification information.

## 2.1.1 Data fields in the message

The Confirmation of Account Request example contains the following data elements:

JSON Name	Simple type	Limit	Data type	ISO Name
messageIdentification	String	35 chars	Unique Identifier	Message Identification
creationDateTime	String	19 chars	Date and Time	Creation Date Time
bicfi	String	11 chars	Unique Identifier	BICFI
identification	String	35 chars	Unique Identifier	Identification
iban	String	30 chars	Unique Identifier	IBAN

## 2.1.2 Confirmation of Account Request

The attributes contained in this request are:

- 06 The BIC code of the Payer PSP (Mandatory)
- 20 The IBAN of the Payment Account of the Payee (Mandatory)
- 23 The BIC code of the Payee PSP (Mandatory)
- 94 The Payer reference of a Request (Mandatory, including the three starting characters that defines the Request type).

```
API Example

HTTP /1.x POST /v1/car-request/single

Host: prod.api.testbank.no

Request-ID: TESTNO21-API-CAR-810970718t662

Accept: application/json

Content-Type: application/json

Accept-Encoding: gzip, deflate

{
   "assignment": {
```



```
"messageIdentification": "AJBVCH2768187-NLJNCGVA-872610AFB-A12CAE",
  "creationDateTime": "2022-03-22T19:56:22",
  "assigner": {
    "agent": {
      "financialInstitutionIdentification": {
        "bicfi": "TESTNO21"
    }
  "assignee": {
    "agent": {
      "financialInstitutionIdentification": {
        "bicfi": "TESTNO22"
    }
  }
},
"verification": {
  "identification": "CAR-AJBVCH2768187-NLJNCGVA-872610AFB-A12CAE",
  "partyAndAccountIdentification": {
    "account": {
      "identification": {
        "iban": "NO3960311234213"
      }
    },
    "agent": {
      "financialInstitutionIdentification": {
        "bicfi": "TESTNO22"
  }
}
```

# 2.2 Confirmation of Account Response (CAR)

The IdentificationVerificationReport message is sent by an assigner (Payee PSP) to an assignee (Payer PSP). It is used to confirm whether or not the presented account identification information is correct.

The IdentificationVerificationReport message is sent as a response to an IdentificationVerificationRequest message. The IdentificationVerificationReport message can contain one or more reports. The IdentificationVerificationReport message may include a reason if the presented account identification information is confirmed to be incorrect.

The IdentificationVerificationReport message may include the correct party and/or account identification information.



# 2.2.1 Data fields in the message

The Confirmation of Account Response example contains the following data elements:

JSON Name	Simple type	Limit	Data type	ISO Name
messageIdentification	String	35 chars	Unique Identifier	Message Identification
creationDateTime	String	19 chars	Date and Time	Creation Date Time
bicfi	String	11 chars	Unique Identifier	BICFI
originalIdentification	String	35 chars	Unique Identifier	Original Identification
verification	Boolean	N/A	Information	Verification
iban	String	30 chars	Unique Identifier	IBAN
code	String	4 chars	Pre-defined code	Code

# 2.2.2 Confirmation of Account Response when response is TRUE

The attributes contained in this response are:

- 06 The BIC code of the Payer PSP (Mandatory)
- 20 The IBAN of the Payment Account of the Payee (Mandatory)
- 23 The BIC code of the Payee PSP (Mandatory)
- 94 The Payer reference of a Request (Mandatory, including the three starting characters that defines the Request type.)

```
API Example
HTTP/1.x 200 OK
Correlation-ID: TESTNO21-API-CAR-810970718t662
Content-Type: application/json
  "assignment": {
    "messageIdentification": "LDCAERFACAEWAS-CADSAERSAA-LDOAPERASRSDCA",
    "creationDateTime": "2022-03-22T19:57:22",
    "assigner": {
      "agent": {
        "financialInstitutionIdentification": {
          "bicfi": "TESTNO22"
      }
    },
    "assignee": {
      "financialInstitutionIdentification": {
        "bicfi": "TESTNO21"
    }
  },
```



```
"originalAssignment": {
  "messageIdentification": "AJBVCH2768187-NLJNCGVA-872610AFB-A12CAE",
  "creationDateTime": "2022-03-22T19:56:22"
},
"report": {
  "verification": true,
  "originalPartyAndAccountIdentification": {
    "account": {
      "identification": {
        "iban": "NO3960311234213"
    },
    "agent": {
      "financialInstitutionIdentification": {
        "bicfi": "TESTNO22"
  }
}
```

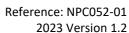
# 2.2.3 Confirmation of Account Response when response is FALSE

The attributes contained in this response are:

(Please see Rulebook for a comprehensive explanation of the attributes.)

- 06 The BIC code of the Payer PSP (Mandatory)
- 20 The IBAN of the Payment Account of the Payee (Mandatory)
- 23 The BIC code of the Payee PSP (Mandatory)
- 94 The Payer reference of a Request (Mandatory, including the three starting characters that defines the Request type.)
- 96 The reason code when the Value in a Response is incorrect (Mandatory)

```
HTTP/1.x 200 OK
Correlation-ID: TESTNO21-API-CAR-810970718t662
Content-Type: application/json
Content-Encoding: gzip
{
    "assignment": {
        "messageIdentification": "LDCAERFACAEWAS-CADSAERSAA-LDOAPERASRSDCA",
        "creationDateTime": "2022-03-22T19:57:22",
        "assigner": {
            "agent": {
                 "financialInstitutionIdentification": {
```





```
"bicfi": "TESTNO22"
     }
    }
  },
  "assignee": {
    "financialInstitutionIdentification": {
      "bicfi": "TESTNO21"
},
"originalAssignment": {
  "messageIdentification": "AJBVCH2768187-NLJNCGVA-872610AFB-A12CAE",
  "creationDateTime": "2022-03-22T19:56:22"
},
"report": {
  "verification": false,
  "reason": {
    "code": "AC01"
  "originalPartyAndAccountIdentification": {
    "account": {
      "identification": {
        "iban": "NO3960311234213"
      }
    },
    "agent": {
      "financialInstitutionIdentification": {
        "bicfi": "TESTNO22"
      }
  }
}
```

Example provided for AC01 Account does not exist.

The reason codes explain the reason for a Response containing a FALSE value on a Request. It is defined by the Payee PSP which responds to a Request. See Message Element Specifications section 2.5 below with reason codes.



# 2.2.4 Confirmation of Account Response when request is formatted incorrectly

The attributes contained in this response are:

- 06 The BIC code of the Payer PSP (Mandatory)
- 20 The IBAN of the Payment Account of the Payee (Mandatory)
- 23 The BIC code of the Payee PSP (Mandatory)
- 94 The Payer reference of a Request (Mandatory, including the three starting characters that defines the Request type.)
- 95 The reason code when format is wrong or compliant attributes are missing or incorrect (Mandatory)

# **API Example** HTTP/1.x 200 OK Correlation-ID: TESTNO21-API-CAR-810970718t662 Content-Type: application/json Content-Encoding: gzip "assignment": { "messageIdentification": "ADLAECZDA-SCAASERSA-IMCLELMACA-CALERIEAR", "creationDateTime": "2022-03-22T19:57:22", "assigner": { "agent": { "financialInstitutionIdentification": { "bicfi": "TESTNO22" } } }, "assignee": { "financialInstitutionIdentification": { "bicfi": "INVALID" } }, "originalAssignment": { "messageIdentification": "AJBVCH2768187-NLJNCGVA-872610AFB-A12CAE", "creationDateTime": "2022-03-22T19:56:22" }, "report": { "verification": false, "reason": { "code": "RC06" "originalPartyAndAccountIdentification": { "account": {



```
"identification": {
    "iban": "NO3960311234213"
    }
},
"agent": {
    "financialInstitutionIdentification": {
        "bicfi": "TESTNO22"
     }
    }
}
```

Example provided for Reason Code RC06 Debtor (Payer PSP) BIC identifier is invalid or missing.

The reason codes explain the reason for a Response containing a FALSE value on a Request. It is defined by the Payee PSP which responds to a Request. See Message Element Specifications section 2.5 below with reason codes.

# 2.3 Confirmation of Payee Request (CPR)

The Request type CPR is used when confirming that the Payee's Payment Account is correct and open for deposits in combination with confirming that Payee name or Payee Id matches the specific Payment Account.

The following parameters regarding the Payment Account are to be provided by the Payer and/or Payer PSP:

- Payee PSP BIC
- Account to be confirmed IBAN
- Name of the Payee OR Id of the Payee

The Request type CPR can be sent as a Single Request in real-time or as a Bulk Request. The examples provided are for a Single Request only. Both an example using the Payee name and Payee identification is provided.

The request will be responded to the Payer PSP by the Payee PSP with a TRUE (correct and reachable AND Payee Id is matching, or Payee name is matching) or a FALSE value together with the relevant reason code.

For name matching a FALSE value with a specific reason code Payee Name close match ("close match") indicates that there is only a minor deviation, according to agreed algorithm, between the name given by Payer and the name registered by the Payee PSP. When using Identification instead of the Payee name, only "no-match" or "match" are available responses. The reason code close match will make it possible for the Payer PSP to inform and communicate with the Payer in an effective and user-friendly way to avoid too many unnecessary no match.

The IdentificationVerificationRequest message is sent by an assigner (Payer PSP) to an assignee (Payee PSP). It is used to request the verification of party and account identification information.

The IdentificationVerificationRequest message is sent before the sending of one or several transactions messages. The IdentificationVerificationRequest message can contain one or more verification requests.



# 2.3.1 Data fields in the message

The Confirmation of Payee Request example contains the following data elements:

JSON Name	Simple type	Limit	Data type	ISO Name
messageIdentification	String	35 chars	Unique Identifier	Message Identification
creationDateTime	String	19 chars	Date and Time	Creation Date Time
bicfi	String	11 chars	Unique Identifier	BICFI
name	String	70 chars	Information	Name
identification	String	35 chars	Unique Identifier	Identification
iban	String	30 chars	Unique Identifier	IBAN
code	String	4 chars	Pre-defined code	Code

# 2.3.2 Confirmation of Payee Request – Using Name

The attributes contained in this request are:

- 06 The BIC code of the Payer PSP (Mandatory)
- 20 The IBAN of the Payment Account of the Payee (Mandatory)
- 21 The name of the Payee (Mandatory if not AT-24 is used)
- 23 The BIC code of the Payee PSP (Mandatory)
- 94 The Payer reference of a Request (Mandatory, including the three starting characters that defines the Request type).

```
API Example
HTTP /1.x POST /account/verify-account/single
Host: prod.api.testbank.no
Request-ID: TESTNO21-API-CAR-810970718t662
Accept: application/json
Content-Type: application/json
Accept-Encoding: gzip, deflate
  "assignment": {
    "messageIdentification": "LADMAEADGA-JIAONPOGYGWA9OGV-ONAPFGNAEH",
    "creationDateTime": "2022-03-22T19:57:22",
    "assigner": {
      "agent": {
        "financialInstitutionIdentification": {
          "bicfi": "TESTNO21"
        }
      }
    "assignee": {
      "agent": {
```



```
"financialInstitutionIdentification": {
        "bicfi": "TESTNO22"
    }
  }
},
"verification": {
  "identification": "CPR-DLAEACASEFA-DCACEFAC-LDKJNGUONBVC",
  "partyAndAccountIdentification": {
    "party": {
      "name": "John Doe"
    },
    "account": {
      "identification": {
        "IBAN": "NO3960311234213"
      }
    },
    "agent": {
      "financialInstitutionIdentification": {
        "bicfi": "TESTNO22"
      }
  }
}
```

# 2.3.3 Confirmation of Payee Request – Using Identification

The attributes contained in this request are:

- 06 The BIC code of the Payer PSP (Mandatory)
- 20 The IBAN of the Payment Account of the Payee (Mandatory)
- 23 The BIC code of the Payee PSP (Mandatory)
- 24 The Payee Identification Code (Id) (Mandatory if not AT-21 is used)
- 94 The Payer reference of a Request (Mandatory, including the three starting characters that defines the Request type).

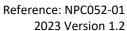
```
API Example

HTTP /1.x POST /account/verify-account/single

Host: prod.api.testbank.no

Request-ID: TESTNO21-API-CAR-810970718t662

Accept: application/json
Content-Type: application/json
Accept-Encoding: gzip, deflate
{
    "assignment": {
```





```
"messageIdentification": "LADMAEADGA-JIAONPOGYGWA9OGV-ONAPFGNAEH",
  "creationDateTime": "2022-03-22T19:57:22",
  "assigner": {
    "agent": {
      "financialInstitutionIdentification": {
        "bicfi": "TESTNO21"
    }
  "assignee": {
    "agent": {
      "financialInstitutionIdentification": {
        "bicfi": "TESTNO22"
  }
},
"verification": {
  "identification": "CPR-DLAEACASEFA-DCACEFAC-LDKJNGUONBVC",
  "partyAndAccountIdentification": {
    "party": {
      "identification": {
        "privateIdentification": {
          "other": {
            "identification": "12345678910",
            "shcemeName": {
              "code": "NIDN"
          }
      }
    } ,
    "account": {
      "identification": {
        "iban": "NO3960311234213"
      },
      "agent": {
        "financialInstitutionIdentification": {
          "bicfi": "TESTNO22"
  }
}
```



# 2.4 Confirmation of Payee Response (CPR)

The IdentificationVerificationReport message is sent by an assigner (Payee PSP) to an assignee (Payer PSP). Note that assigner and assignee have been switched in comparison to the Request message. It is used to confirm whether the presented party and account identification information is correct.

The IdentificationVerificationReport message is sent as a response to an IdentificationVerificationRequest message. The IdentificationVerificationReport message can contain one or more reports. The IdentificationVerificationReport message may include a reason if the presented party and account identification information is confirmed to be incorrect. The IdentificationVerificationReport message may include the correct party and account identification information.

# 2.4.1 Data fields in the message

The Confirmation of Account Response examples contain the following data elements:

JSON Name	Simple type	Limit	Data type	ISO Name
messageIdentification	String	35 chars	Unique Identifier	Message Identification
creationDateTime	String	19 chars	Date and Time	Creation Date Time
bicfi	String	11 chars	Unique Identifier	BICFI
originalIdentification	String	35 chars	Unique Identifier	Original Identification
verification	Boolean	N/A	Information	Verification
iban	String	30 chars	Unique Identifier	IBAN
code	String	4 chars	Pre-defined code	Code

## 2.4.2 Confirmation of Payee Response when result is a "match"

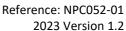
The attributes contained in this response are:

- 06 The BIC code of the Payer PSP (Mandatory)
- 20 The IBAN of the Payment Account of the Payee (Mandatory)
- 23 The BIC code of the Payee PSP (Mandatory)
- 94 The Payer reference of a Request (Mandatory, including the three starting characters that defines the Request type)

```
API Example
HTTP/1.x 200 OK
POST /account/verify-account/single
Correlation-ID: TESTNO21-API-CAR-810970718t662
Content-Type: application/json
{
    "assignment": {
        "messageIdentification": "LNALNVLN-GAOVACAS-AEFACATFAA",
        "creationDateTime": "2022-03-22T19:57:22",
        "assigner": {
            "agent": {
```



```
"financialInstitutionIdentification": {
        "bicfi": "TESTNO22"
    }
  },
  "assignee": {
    "agent": {
      "financialInstitutionIdentification": {
        "bicfi": "TESTNO21"
  }
},
"originalAssignment": {
  "messageIdentification": "LADMAEADGA-JIAONPOGYGWA9OGV-ONAPFGNAEH",
  "creationDateTime": "2022-03-22T19:57:22"
},
"report": {
  "originalIdentification": "CPR-DLAEACASEFA-DCACEFAC-LDKJNGUONBVC",
  "verification": true,
  "originalPartyAndAccountIdentification": {
    "account": {
      "identification": {
        "IBAN": "NO3960311234213"
      "agent": {
        "financialInstitutionIdentification": {
          "bicfi": "TESTNO22"
        }
  }
}
```





# 2.4.3 Confirmation of Payee Response when result is a "close match"

The attributes contained in this response are:

- 06 The BIC code of the Payer PSP (Mandatory)
- 20 The IBAN of the Payment Account of the Payee (Mandatory)
- 23 The BIC code of the Payee PSP (Mandatory)
- 94 The Payer reference of a Request (Mandatory, including the three starting characters that defines the Request type)
- 96 The reason code when the Value in a Response is incorrect (Mandatory)

```
API Example
HTTP/1.x 200 OK
POST /account/verify-account/single
Correlation-ID: TESTNO21-API-CAR-810970718t662
Content-Type: application/json
  "assignment": {
    "messageIdentification": "LNALNVLN-GAOVACAS-AEFACATFAA",
    "creationDateTime": "2022-03-22T19:57:22",
    "assigner": {
      "agent": {
        "financialInstitutionIdentification": {
          "bicfi": "TESTNO22"
    },
    "assignee": {
      "agent": {
        "financialInstitutionIdentification": {
          "bicfi": "TESTNO21"
      }
  },
  "originalAssignment": {
    "messageIdentification": "LADMAEADGA-JIAONPOGYGWA9OGV-ONAPFGNAEH",
    "creationDateTime": "2022-03-22T19:57:22"
  },
  "report": {
    "originalIdentification": "CPR-DLAEACASEFA-DCACEFAC-LDKJNGUONBVC",
    "verification": false,
    "reason": {
      "code": "PN02"
    "originalPartyAndAccountIdentification": {
      "account": {
```




```
"identification": {
    "iban": "NO3960311234213"
},
    "agent": {
        "financialInstitutionIdentification": {
             "bicfi": "TESTNO22"
            }
        }
     }
}
```

# 2.4.4 Confirmation of Payee Response when result is a "no match"

The attributes contained in this response are:

- 06 The BIC code of the Payer PSP (Mandatory)
- 20 The IBAN of the Payment Account of the Payee (Mandatory)
- 23 The BIC code of the Payee PSP (Mandatory)
- 94 The Payer reference of a Request (Mandatory, including the three starting characters that defines the Request type)
- 96 The reason code when the Value in a Response is incorrect (Mandatory)

```
API Example
HTTP/1.x 200 OK
POST /account/verify-account/single
Correlation-ID: TESTNO21-API-CAR-810970718t662
Content-Type: application/json
  "assignment": {
    \hbox{\tt "messageIdentification": "LNALNVLN-GAOVACAS-AEFACATFAA",}\\
    "creationDateTime": "2022-03-22T19:57:22",
    "assigner": {
      "agent": {
        "financialInstitutionIdentification": {
          "bicfi": "TESTNO22"
        }
      }
    "assignee": {
      "agent": {
        "financialInstitutionIdentification": {
          "bicfi": "TESTNO21"
      }
```





```
},
"originalAssignment": {
  "messageIdentification": "LADMAEADGA-JIAONPOGYGWA9OGV-ONAPFGNAEH",
  "creationDateTime": "2022-03-22T19:57:22"
},
"report": {
  "originalIdentification": "CPR-DLAEACASEFA-DCACEFAC-LDKJNGUONBVC",
  "verification": false,
  "reason": {
    "code": "PN01"
  "originalPartyAndAccountIdentification": {
    "account": {
      "identification": {
        "iban": "NO3960311234213"
      "agent": {
        "financialInstitutionIdentification": {
          "bicfi": "TESTNO22"
  }
}
```



# **2.5 Message Element Specifications**

# 2.5.1 Reason codes AT-95

Reasons codes to be used in a Response when the format is wrong, compliant attributes are missing or incorrect (False) or not able to process due technical reasons:

Code	ISO Name	Confirmation of Payee Core Reason for AT-95
FF01	InvalidFileFormat	File format incomplete or invalid.
NORR	NoReportRecieved	No response on request within timeframe.
DS28	ReturnForTechnicalReason	Return following technical problems resulting in erroneous transaction.
RC03	InvalidDebtorBankIdentifier	Debtor (Payer PSP) Bank identifier is invalid or missing.
RC04	InvalidCreditorBankIdentifier	Creditor (Payee PSP) Bank identifier is invalid or missing.
TM01	InvalidCutOffTime	Associated message was received after agreed processing cut-off time.
BNOR	AccountHoldingBankNotRegistered	PSP is not registered under this Scheme.
MS03	NotSpecifiedReasonAgentGenerated	Reason has not been specified by agent (Payee PSP).

# 2.5.2 Reason codes AT-96

Reasons codes to be used in a Response when the value in a Response is incorrect (False):

Code	ISO Name	Confirmation of Payee Core Reason for AT-96
AC01	IncorrectAccountNumber	Account identifier invalid (i.e., invalid IBAN or account number does not exist).
AG01	TransactionForbiddenOnThisAccount	Transaction forbidden on this type of account (Payment cannot be made to this account e.g., not open for deposits, blocked, closed).
PI01	AccountOwnerIdentificationDoNotMatch	Payee Identification and Payment Account number do not match.
PN01	AccountOwnerNameDoNotMatch	Payee name and Payment Account number do not match.
PN02	AccountOwnerNameCloseMatch	Payee name and Payment account number is a close match.
NR01	NoReasonPossible	PSP not able to confirm details and no reason is stated. Used when not able to confirm Payee (e.g., hidden identity, payee has chosen not to be revealed etc).